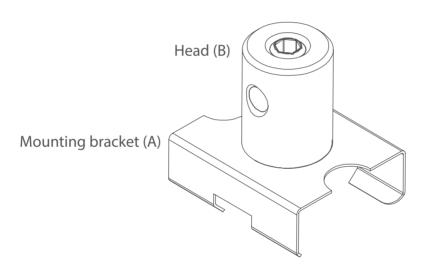


## Parts needed to mount the ST standard head



## **Tools needed for mounting:**

- Allen wrench

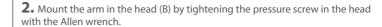
NOTE! A list of products corresponding with the selected accessories is available at www.KlusDesign.eu

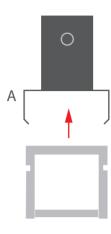
www.KlusDesign.eu 1

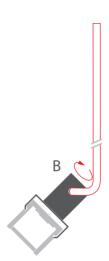




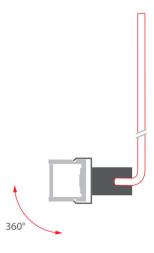
**1.** Insert the lighting fixture into the mounting bracket (A).







**3.** NOTE! The position of the lighting fixture on the arm can be adjusted in the range of 360° (depending on the distance of the fastener from the edge of the extrusion).



www.KlusDesign.eu 2